SELF-CONTAINED CUBER WITH BUILT-IN STORAGE BIN (ADA Compliant with Customized Door System)

Item # 13172

CUBER DIMENSIONS

AM-50BAE $14^{7/8} \times 22^{5/8} \times 33^{1/2}$

AM-50BAE-AD $14^{7/8} \times 22^{5/8} \times 31^{1/2}$

AM-50BAE-DS $14^{7/8} \times 22^{5/8} \times 33^{1/2}$

AM-50BAE-ADDS $14^{7/8} \times 22^{5/8} \times 31^{1/2}$

*DS - Designed to accommodate custom cabinetry to affix to stainless door.



AM-50BAE-DS*

Air-Cooled Shown with Custom Cabinetry

AM-50BAE-ADDS^{*}

Air-Cooled ADA Compliant Unit

*Customer responsible for providing cabinetry



AM-50BAE-DS

AM-50BAE-(AD)DS

AM-50BAE & AM-50BAE-DS

AM-50BAE

Air-Cooled

Shown

Air-Cooled

Undercounter design is less than 34 inches tall

AM-50BAE-AD & AM-50BAE-ADDS

• Undercounter design is less than 32 inches tall, which complies with the Americans with Disabilities Act (ADA)

AM-50BAE(-DS) & AM-50BAE-AD(DS)

- Up to 55 lbs. of ice production per 24 hours
- UL approval for outdoor use
- Up to 22 lbs. of built-in storage capacity
- Power switch accessible without panel removal
- Easily disassembled water circuit for easy cleaning
- Front in, front out airflow
- Fewer moving parts for longer life
- Swing style reversible door
- Optional kit requred for "- DS" models
- Side trim kit available
- Drain pump accessory HS-0248
- R-134A Refrigerant





Warranty

Valid in United States, Canada, Puerto Rico, & U.S. Territories. Contact factory for warranty in

Two Year - Parts & Labor on entire machine.

One Year - HS-0248 Drain Pump Assembly - Parts & Labor.



© HOSHIZAKI AMERICA, INC.

AM-50BAE-(AD)DS* SELF-CONTAINED CUBER WITH BUILT-IN STORAGE BIN

DIMENSIONS WxDxH

AM-50BAE / AM-50BAE-DS $14^{7/8} \times 22^{5/8} \times 33^{1/2}$

AM-50BAE-AD / AM-50BAE-ADDS $14^{7/8} \times 22^{5/8} \times 31^{1/2}$

*DS - Designed to accommodate custom cabinetry to affix to stainless door.

- Air-cooled
- · Air-cooled, ADA compliant

AIR-COOLED

| Water Temp° F. | 50° |
|----------------|---------|
| Temp. 70° | 55 lbs. |

UTILITY CONSUMPTION (AIR 70°F/WATER 50°F)

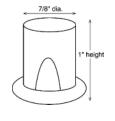
| Model Number | | duction Cycle Cubes | KWH per 100 LBS. | Potable Water Gal. per 100 lbs. | Condenser Water Gal. per 100 lbs. |
|-----------------|------|---------------------------|---------------------|--|--|
| AM-50BAE-(AD)DS | 0.65 | 24 | 9.9 | 53.7 | N/A |

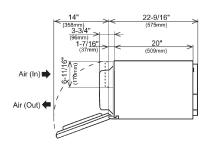
SPECIFICATIONS

| Model Number | Condenser | Amperage | Min. Circuit Ampacity | Shipping Weight |
|-----------------|------------|----------|--------------------------|--------------------|
| AM-50BAE-(AD)DS | Air-Cooled | 3.4 | 15 | 115 lbs.* |

^{*} Without pallet

AM CUBE DIMENSIONS

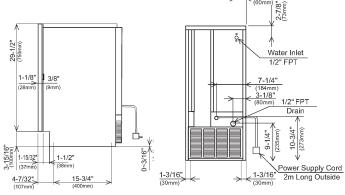




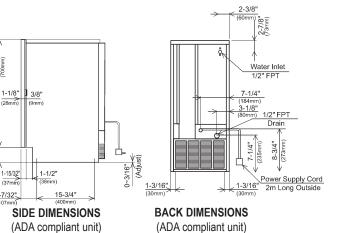
TOP DIMENSIONS



SIDE DIMENSIONS FRONT DIMENSIONS



2-3/8"



BACK DIMENSIONS

ELECTRICAL & PLUMBING

- 115V/60/1ø
- 15 amp Max Fuse
- I/2" FPT Water Inlet
- I/2" FPT Drain





OPERATING LIMITS

14-13/16" (376mm) (Door Panel)

• Ambient Temp Range

FRONT DIMENSIONS

(ADA compliant unit)

- Water Temp Range
- Water Pressure

31-1/2" (800mm)

1-3/16"

- Voltage Range
- 45 100°F 45 - 95°F

1-15/32"

4-7/32"

7 - II3psig 104 - 127V

1-3/16"

OPTIONS

• Side trim kit available

