	®
FOOD WARMING EC	UIPMENT

Product Overview

PROJECT: MODEL: QUANTITY: ITEM NO:

MOISTURE-TEMP UNIVERSAL CABINETS

Humidified Holding System for Various Size Trays, Pans, and Gastro-Norm

"MTU SERIES"







MTU-12D Shown with Dutch Door optional accessory.

Hold hot food fresh and ready to serve, longer than ever before!





Moisture-Temp Cabinets Section 3 FWE's Moisture-Temp (MTU) Series features separate "air moisture" and "air temperature" controls. The operator can adjust for the optimum temperature and moisture of the cabinet environment to hold plated food to maintain that "just-cooked" quality longer than ever before.

The Moisture-Temp reduces waste and increases profits by allowing you to hold foods longer without sacrificing quality and customer satisfaction. FWE's Moisture-Temp (MTU) Series cabinets accommodate a wide range of sizes of trays and pans, including 18" x 26", 12" x 20", 14" x 18", 20" x 22", 10" x 20", and GN 2/1. FWE's unique universal tray slides make any combination of these trays and pans possible.

The heat system is built into the cabinet to reduce maintenance and cleaning costs. Clean up is effortless. The controls are upfront and eye-level and feature a full range thermostat adjustable to actual temperature so they are easy to see and operate. Our cabinets are built tough using stainless steel throughout. Welded construction and our exclusive tubular stainless steel base frame ensure that our cabinets will withstand the most demanding use. And when it comes to selection, no one offers more than FWE. We offer sizes and capacities to fit any operation. Make your choice FWE... the "Choice of the Professionals".

- ♦ "Moisture-Temp" humidified holding system
- ♦ Separate controls for heat and humidity
- ♦ Removable, oversized humidity reservoir
- ♦ Drip trough with removable drain plug
- ♦ Full range thermostat adjustable to actual temperature
- ♦ All stainless steel
- ♦ All welded construction no rivets
- ♦ Tubular stainless steel welded base frame
- ♦ Heavy-duty polyurethane casters
- ♦ Recessed eye-level controls
- ♦ Heavy-duty hinges
- ♦ Positive close door latch
- ♦ Hi-temp door gasket
- ♦ Recessed hand grips
- ♦ Fully insulated throughout
- ♦ Universal tray slides
- ♦ Two year limited warranty





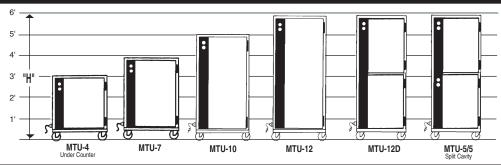




SPECIFICATIONS:

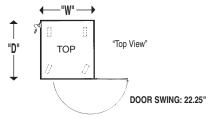
MOISTURE-TEMP CABINETS

For various size trays/pans



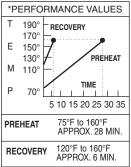
CAPACITIES OF TRAYS / PANS:								ANS:	4.5" (114 mm) Spacings are Standard [A]								AVER-111 BY			CLASS 100			
	STANDARD CAPACITY @ 4.5" Spacings (114 mm)									OPTIONAL CAPACITY @ 3" Spacings (76 mm)								OVERALL EXTERIOR DIMENSIONS IN. (mm)					ALUB WT
	IODEL IUMBER	TRAY/PAN SLIDES PROVIDED	18 x 26	12 x 20	14 x 18	12 x 18	20 x 22	10 x 20	GN 2/1	TRAY/PAN (emoilippe)	18 x 26	12 x 20	14 x 18	×	20 x 22	×	GN 2/1	HIGH "H"	DEEP "D"	WIDE "W"	NO. OF DOORS	CASTER SIZE	SHIP WT. LBS. (KG)
N	ITU-4 nder Counter	4 pr	4	8	8	8	4	8	4	6 pr (2 pr)	6	12	12	12	6	12	6	33" (838)	31" (787)	29" (737)	1	5"	180 (82)
N	ITU-7	7 pr	7	14	14	14	7	14	7	10 pr (3 pr)	10	20	20	20	10	20	10	46.5" (1181)	31" (787)	29" (737)	1	5"	250 (114)
N	ITU-10	10 pr	10	20	20	20	10	20	10	15 pr (5 pr)	15	30	30	30	15	30	15	60" (1524)	31" (787)	29" (737)	1	5"	270 (122)
N	TU-12	12 pr	12	24	24	24	12	24	12	17 pr (5 pr)	17	34	34	34	17	34	17	69" (1753)	31" (787)	29" (737)	1	5"	340 (153)
	TU-12P ass-thru	12 pr	12	24	24	24	12	24	12	17 pr (5 pr)	17	34	34	34	17	34	17	69" (1753)	33.5" (851)	29" (737)	2	5"	380 (171)
N	ITU-12D utch Doors	12 pr	12	24	24	24	12	24	12	17 pr (5 pr)	17	34	34	34	17	34	17	69" (1753)	31" (787)	29" (737)	2 Dutch	5"	350 (158)
l F	ITU-12PDD lass-thru Dutch Doors	12 pr	12	24	24	24	12	24	12	17 pr (5 pr)	17	34	34	34	17	34	17	69" (1753)	33.5" (851)	29" (737)	4 Dutch	5"	380 (172)
	ITU-5/5 plit Cavity	10 pr	10	20	20	20	10	20	10	14 pr (4 pr)	14	28	28	28	14	28	14	70" (1778)	31" (787)	29" (737)	2	5"	305 (138)
S	ITU-5/5P plit Cavity ass-thru	10 pr	10	20	20	20	10	20	10	14 pr (4 pr)	14	28	28	28	14	28	14	70" (1778)	33.5" (851)	29" (737)	4	5"	330 (150)

[A] Universal Tray slides accommodate (1) 18" x 26", (2) 14" x 18", (2) 12" x 20", (2) 12" x 18", (1) 20" x 22", (2) 10" x 20", (1) GN 2/1 trays / pans. Number of tray slides are listed above. Uprights punched on 1.5" (38 mm) centers. Tray slides are adjustable. Number of tray slides are listed above. Standard spacings are 4.5" (114 mm).



ELECTI DAT		OPTIONAL Heating Element 1750w	MTU-5/5 Split Cavity
VOLTS	120	120	120
WATTS	1650	2150	2300
AMPS	13.75	18	19.2
HERTZ	50 / 60	50 / 60	50 / 60
PHASE	Single	Single	Single
NEMA PLUG	5-15P	5-20P	5-20P

Dedicated circuit required.



* Values are for largest model listed.

- Dutch Doors ["D"] are 2 half size doors on full-size models.
- Pass-thru Door [add "P"] is available on all model sizes.
 Add 2.5" to depth dimension.
- See-thru Lexan Door [add "L"] is available on all model sizes.

CONSTRUCTION. Heliarc welded, single unit construction of stainless steel; 20-gauge polished exterior, 22-gauge stainless steel interior with easy-to-clean coved corners. Welded tubular base frame shall be 1" square, heavy gauge stainless steel tubing, with 10-gauge stainless steel reinforcing stress plates at corners.

INSULATION. "Ultra-Guard" UG-26 high density fiberglass insulation throughout; top, back, bottom, sides and door(s).

HANDLES. Form grip flush-in-wall hand grips recess mounted on each side of unit.

DOORS AND LATCHES. Flush mounted, stainless steel insulated doors. High temperature gasket sealed; gasket shall be cabinet mounted. Each door shall have two (2) heavy-duty edgemount die cast hinges. Door latch shall be edgemounted, full grip, and positive closing. The hinge and latch mountings are reinforced with stainless steel backing plates.

CASTERS. Maintenance free polyurethane tire casters in a configuration of two (2) rigid and two (2) swivel with brake. Casters shall have a reinforced yoke

mounted to 10-gauge caster plate. The caster mounting plate shall be secured to a 10-gauge s tainless steel reinforcing stress plate via welded in place stainless steel studs. The reinforcing stress plates shall be welded to the heavy gauge tubular frame of the unit.

TRAY SLIDES. Welded rod-style tray slides are stainless steel for greater durability and sanitation. Fully adjustable / removable and designed to give secure bottom tray support. Removable stainless steel uprights shall be punched on 1.5" (38) spacings, o.c., for easy tray adjustment, and shall easily lift off heavy-duty stainless steel brackets without the use of tools for cleaning.

MOISTURE-TEMP SYŠTEM/CONTROLS. Built in humidified holding system shall include two (2) separate long life Incoloy nickel-chromium alloy heating elements per cavity; separate, adjustable controls shall be provided for each function. One to control the interior air meperature, and one to control the interior air moisture with hydro immersion waterbath. An oversized and baffled,

stainless steel water reservoir shall be removable for ease of cleaning/sanitation. Built-in drip trough has removable drain plug. System shall have a Hi-Temp, self-lubricated, impedance protected fan-cooled blower motor for moist air distribution. Controls shall be up-front, recessed and eye-level for convenience and safety, and shall include a full range thermostat adjustable to actual temperature. Thermostat shall include temperature scale marked in ten degree increments (F/C) from 90° to 190°F (30° to 90°C). An operational range thermometer, adjustable moisture control (moist to crisp), 20 amp ON/OFF power switch, humidity cycle light, and thermostat cycling light shall also be included. ELECTRICAL CHARACTERISTICS. 3 wire grounded 10 foot extension power cord and plug, side mounted for safety. See electrical data chart above for amperage and receptacle configuration. Dedicated circuit.

FWE Products are used by major companies world-wide. We can modify, design, or custom build equipment to fit your special requirements.

Optional Accessories: Digital thermometer

\Box	MECHANICAI UITTEI
	220 volt, 50/60 Hz, single phase
	CE compliant
	Heat retention battery
П	Dutch doors
	See-thru lexan door
П	Key locking door latch
$\overline{\Box}$	Magnetic latch
	Paddle latch
П	Padlocking transport latch
\Box	Left hand door hinging
\Box	Security packages
\Box	All swivel or larger casters
\Box	Door edge trim
\Box	Full extension bumper
$\overline{\Box}$	Heavy push/pull handles
П	Corner bumpers (set of 4)
П	Cold plate cartridge
$\overline{\Box}$	Floorlock (requires
	6" casters)
П	Extra trav slides



Food Warming Equipment Company, Inc.

P.O. Box 1001 Crystal Lake, IL 60039 USA 800-222-4393; 815-459-7500 Fax: 815-459-7989 Manufacturing Facilities: 7900 S. Route 31 Crystal Lake, IL 60014 USA www.FWE.com sales@fweco.net FWE products may be covered under one or more of the following U.S. patents: 288,299;238,300;3,952,609;4,192,991.
All specifications subject to change without notice.

10K Food Warming Equipment Company. Inc.

"Ultra-Universal" transport slides